STRALIA ΟΠΝΟΔΤΙΟΙ

5 January 2024

Monthly net tangible asset (NTA) backing per share and top 25 investments as at 31 December 2023

	Before Tax*	After Tax*
31 December 2023	\$7.62	\$6.40
30 November 2023	\$7.10	\$6.04

The before and after tax numbers relate to the provision for deferred tax on the unrealised gains in the Company's investment portfolio. The Company is a long term investor and does not intend disposing of its total long term investment portfolio. Under current Accounting Standards, the Company is required to provide for tax on any gains that may arise on such a theoretical disposal, after the utilisation of brought forward losses. These figures are subject to external review by the auditors.

Key benefits

Australian equities.

over the long term.

Low-cost investing.

shares.

Key facts

Investment objectives: AFIC aims to provide shareholders with attractive investment returns through access to a growing stream of fully franked dividends and enhancement of capital invested over the medium to long term.

Benchmark: S&P/ASX 200 Accumulation Index.

Size of portfolio: \$9.5 billion at 31 December 2023.

Low Management cost: 0.14 per cent, no additional fees.

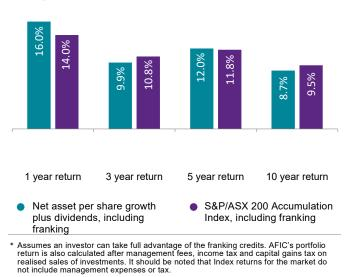
Investment style: Long-term, fundamental, bottom-up.

Suggested investment period: Five years to 10 years or longer.

Net asset backing: released every month with top 25 investments.

Listed on ASX and NZX: code AFI.

Portfolio performance percentage per annum-periods ending 31 December 2023*



Past performance is not indicative of future performance

Release authorised by Matthew Rowe, Company Secretary Australian Foundation Investment Company Limited (AFIC) - ABN 56 004 147 120

Level 21, 101 Collins Street, Melbourne Victoria 3000 (03) 9650 9911 | invest@afi.com.au | afi.com.au

Share Registrar

Computershare Investor Services Pty Ltd investorcentre.com/au/contact

1300 662 270 (in Australia)

+61 3 9415 4373 (outside Australia)

Shareholder meetings on a regular basis.

investment and management team.

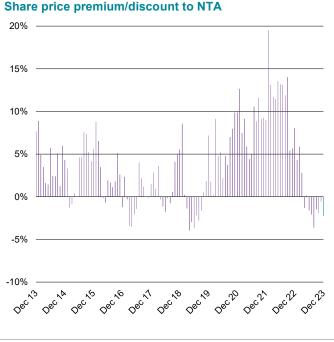
Diversified portfolio primarily of ASX-listed

Tax-effective income via fully franked dividends.

Consistent after tax paid investment returns achieved

Professional management and an experienced Board,

Ease of investing, transparent ASX pricing, good liquidity in



Market commentary

The S&P/ASX 200 Accumulation Index continued its strong run toward the end of the calendar year with the Index up 7.3% in December as markets started to factor in a peak in global interest rates as inflation growth showed signs of weakening. As a result the ASX 200 finished the calendar year very close to its all-time high.

All sectors of the market contributed positively to the Index over the month with the strongest contributors being Health Care, up 9.1%, Materials, up 8.8%, Information Technology, up 7.4% and Communication Services, up 7.1%. The Real Estate sector benefited very strongly from the fall in bond yields with this sector up 11.5% in December.

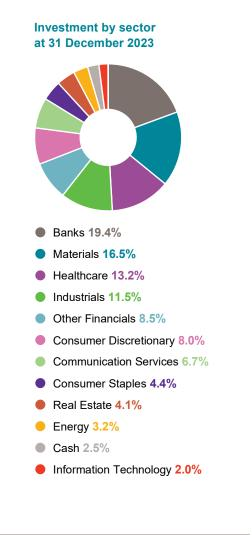
The weaker sectors in December were Utilities, up 2.5% and Energy, up 3.4%.

For more information visit our website: afi.com.au

Portfolio facts

Top 25 investments valued at closing prices at 29 December 2023

	Total Value	% of
	\$ Million	Portfolio
1 BHP Group *	888.8	9.6%
2 Commonwealth Bank of Australia	860.6	9.3%
3 CSL	727.8	7.8%
4 National Australia Bank *	431.0	4.6%
5 Wesfarmers	420.5	4.5%
6 Macquarie Group	411.2	4.4%
7 Transurban Group *	373.2	4.0%
8 Westpac Banking Corporation	346.4	3.7%
9 Goodman Group	256.9	2.8%
10 Rio Tinto	252.6	2.7%
11 Woolworths Group	248.0	2.7%
12 James Hardie Industries	235.6	2.5%
13 Telstra Group	221.9	2.4%
14 ANZ Group Holdings	209.9	2.3%
15 Woodside Energy Group	200.0	2.2%
16 CAR Group *	190.8	2.1%
17 Mainfreight	169.5	1.8%
18 Coles Group	156.6	1.7%
19 Reece	143.1	1.5%
20 Amcor	138.5	1.5%
21 ResMed	135.5	1.5%
22 ARB Corporation	130.9	1.4%
23 ASX	110.8	1.2%
24 Sonic Healthcare *	106.3	1.1%
25 Santos	105.8	1.1%
Total	7,472.3	
As percentage of total portfolio value (excludes cash)		80.5%
* Indicates that options were outstanding against part of	f the holding	



Important Information

This information has been prepared by Australian Foundation Investment Company Limited (AFIC)(ABN 56 004 147 120) and is provided by its subsidiary Australian Investment Company Services Limited, holder of Australian Financial Services Licence 303209 (Provider). To the extent that this information includes any financial product advice, the advice is of a general nature only and does not take into account any individual's objectives, financial situation or particular needs. Before making an investment decision an individual should assess whether it meets their own needs and consult an appropriately licensed financial adviser. The information contained in these materials have been prepared in good faith. However, no warranty (express or implied) is made as to the accuracy, completeness or reliability of any statements, estimates or opinions or other information contained in these materials (any of which may change without notice) and to the maximum extent permitted by law, the Disclosers disclaim all liability and responsibility (including, without limitation, any liability arising from fault or negligence on the part of any or all of the Disclosers) for any direct or indirect loss or damage which may be suffered by any recipient through relying on anything contained in or omitted from these materials. A copy of the relevant Financial Services Guide can be found on AFIC's website: www.afi.com.au